

Project		
AIA #	SIS #	
Item #	Quantity	C.S.I. Section 114000

G-SERIES

1-Section Refrigerator Reach-In Self-Contained Hinged Glass Door(s)





G11011





Left



This unit is listed to the applicable ETL and NSF Standards by an approved NRTL. Consult the factory or unit's data plate for approval information.

STANDARD PRODUCT FEATURES

- High Performance, Energy Efficient Refrigeration System Using R-290
- Reliable Microprocessor Control With LED Temperature Display
- Evaporator Coil Outside Food Zone Provides More Usable Space
- Load-Sure Guard Prevents Problems From Improper Loading
- Durable All-Metal Construction
- Stainless Steel Front & Louver Panel, Glass Door, Anodized Aluminum Sides & Interior
- Full Height Length Hinged Glass Doors With Locks
- Long Life EZ-Clean Door Gaskets
- Three (3) Epoxy Coated Shelves Per Section (factory installed)
- Easy to Maintain Front Facing Condenser Coil
- 6" High Locking Casters

FIELD INSTALLED ACCESSORIES & OPTIONS

- Trayslides for 18" x 26" Sheet Pans
- Trayslides for 12" x 20" Food Pans
- Trayslides for 14" x 18" Sheet Pans
- Additional Shelves
- Set of (4) 4 1/8" Casters in Lieu of Standard
- 6" High Legs

*Please refer to the G-Series Accessory Kit Guide for precise details. (Form TR35872)

AVAILABLE CONFIGURATIONS

Half-Height Door Models	Hinging
G11000 G11001	Right Left
Full-Height Door Models	Hinging
G11010	Right

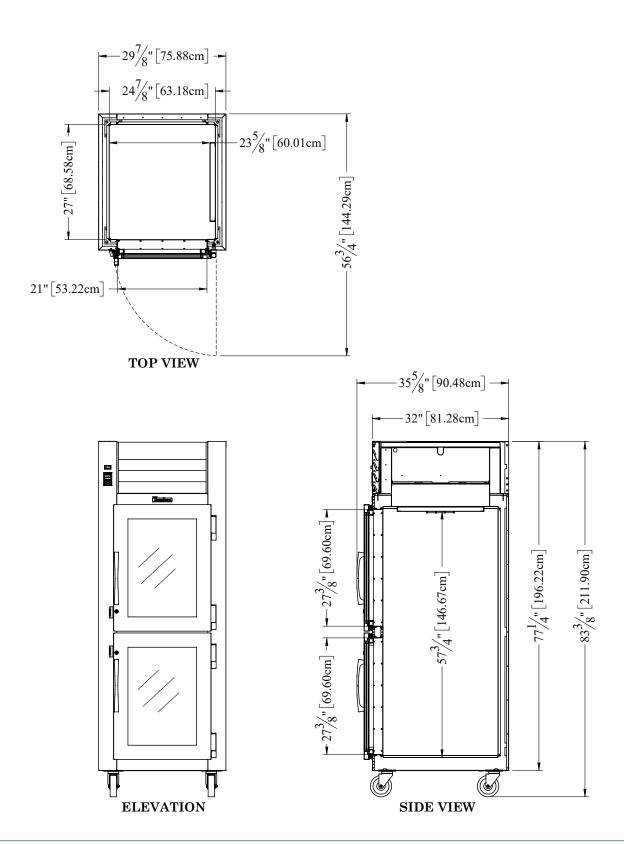
-GUARANTEED FOR LIFE CAM-LIFT HINGES

Approved by	Date	Approved by	Date



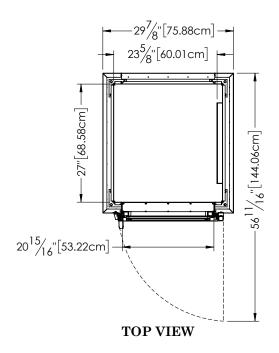
MODELS

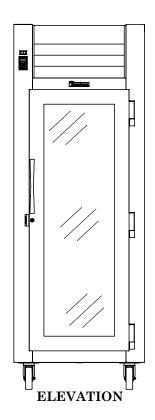
Half Height Door Models: G11000, G11001

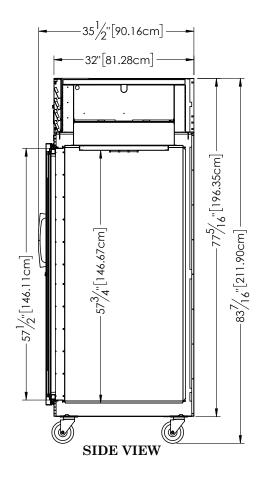


MODELS

Full Height Door Models: G11010, G11011









1-Section Refrigerator Reach-In Self-Contained Hinged Glass Door(s)

MODELS

Half Height Door Models: G11000, G11001 Full Height Door Models: G11010, G11011

MODELS	G110		
DIMENSIONAL DATA			
Net Capacity cu. ft.1	23.67 (670 l) 23.57 (667 l)		
Length - overall in.	29%" (75.9 cm)		
Depth - overall in.	35¹/₂" (90.2 cm)		
Depth - over body in.	32" (81.3 cm)		
Depth - door open 90° in.	56 ¹¹ / ₁₆ " (144.1 cm)		
Clear door width in.	21" (53.2 cm)		
Clear half-door height in.	27¾" (69.6 cm)		
Clear full-door height in.	57½" (146.1 cm)		
Height - overall on 6" legs in.2	83¾,₅" (211.9 cm)		
No. Standard Shelves	3		
Shelf Area sq. ft. ³	18.8 (1.75 sq m)		
ELECTRICAL DATA			
Voltage Plug	115/60/1 NEMA 5-15P (attached)		
Full Load Amperes KWH/24HR ⁴	4.3 2.12		
REFRIGERATION DATA			
Refrigerant	R-290		
Refrigerant Charge oz.	4.5 (127.6 g)		
BTU/HR H.P.⁵	1620 1/4 HP		
SHIPPING DATA			
Length - Crated in.	48" (122 cm)		
Width - Crated in.	42" (107 cm)		
Height - Crated in.	85" (216 cm)		
Volume - Crated cu. ft.	99 (2803 l)		
Weight - Crated lbs.	350 (159 kg)		

NOTES:

- 1. Net Capacity cu. ft. = Half Height Door | Full Height Door models.
- 2. 12" Top clearance preferred for optimum performance & service access.
- 3. Figure shown reflects the area of standard shelf compliment.
- 4. KWH/24HR = Kilowatt usage per 24 hours
- 5. Based on a 90°F ambient and 20°F evaporator.

EQUIPMENT SPECIFICATIONS

CONSTRUCTION, HARDWARE, INSULATION

Cabinet exterior front and louver assembly are constructed of heavy gauge stainless steel. Cabinet sides (including returns) and interior are constructed of anodized aluminum. The exterior cabinet top, back and bottom are constructed of heavy gauge galvanized steel. A set of four [4] 6" high casters are included.

Doors are equipped with removable plug cylinder locks and guaranteed for life cam-lift, gravity action, self-closing metal, glide hinges with stay open feature at 120 degrees. An exterior mounted switch is provided to operate the interior LED lighting. Each door includes a vertically mounted stainless steel handle.

Gasket profile and durable long life material simplify cleaning and increase overall gasket life. Anti-condensate heaters are located behind each door opening. The cabinet is insulated with an average of 2" thick high density, non-CFC, foamed in place polyurethane.

SELF-CONTAINED REFRIGERATION SYSTEM

A top mounted, self-contained, balanced refrigeration system using environmentally-friendly, low GWP R-290 refrigerant is conveniently located behind the one piece louver assembly. It features an easy to clean front facing condenser, thermostatic expansion valve, air-cooled hermetic compressor, large, high humidity evaporator coil located outside the food zone and a top mounted non-electric condensate evaporator. A 9' cord and plug is provided. Standard operating temperature is 34 to 38°F.

CONTROL

The easy to use water resistant microprocessor control system is supplied standard. It includes a 3-Digit LED Display, and a Fahrenheit or Celsius Temperature Scale Display Capability.

INTERIOR ARRANGEMENTS

Standard interior arrangements include three (3) epoxy coated steel wire shelves, mounted on shelf pins, installed at the factory. Recommended load limit per shelf should not exceed 225 lbs.

DOMESTIC WARRANTY

Both a six year parts and labor warranty and an additional one year compressor parts warranty (for a total of seven on self-contained models) are provided standard.

When ordering please specify: Voltage, Hinging, and Options.

Equipped with one NEMA 5-15P Plug



	OPTIONAL ACCESSORY TRAYSLIDE VERSATILITY CHART					
TRAYSLIDE DRAWINGS						
TRAYSLIDE OFFERING	#1 [1] 18" x26" or [2] 14"x18"	#4 (Rod Type) (1) 18" x26"	Universal [1] 18" x26" or [2] 14"x18" or [2] 12"x20"	#1 EZ-Change [1] 18" x26" or (2) 14"x18"	Universal EZ-Change [1] 18" x26" or [2] 14"x18" or [2] 12"x20"	HD Universal EZ-Change (1) 18" x26" or (2) 14"x18" or (2) 12"x20"
SPACING CAPACITY DOOR SIZE	2" 28 Pairs Full Door & 13 Half 3" 19 Pairs Full Door & 09 Half 4" 14 Pairs Full Door & 07 Half 5" 11 Pairs Full Door & 05 Half		4" 14 Pairs Full Door & 06 Half ¹ 4" 14 Pairs Full Door & 07 Half ² 5" 11 Pairs Full Door & 05 Half 6" 09 Pairs Full Door & 04 Half		2 1/4" 22 Pairs Full Door & 11 Half 4 1/2" 11 Pairs Full Door & 05 Half	4 1/2" 11 Pairs Full Door & 05 Half 9" 05 Pairs Full Door & 02 Half

- Upper Half Height Door¹
- Lower Half Height Door²
- CONTINUED PRODUCT DEVELOPMENT MAY NECESSITATE SPECIFICATION CHANGES WITHOUT NOTICE.